Product Brief



Press-Pack IGBT 3-Level Inverters

IUK-TSM-2014-001 Issue 1, Feb 2014

A range of 3-level topology assemblies using press-pack IGBT technology have been developed to serve applications at the highest end of the power market.

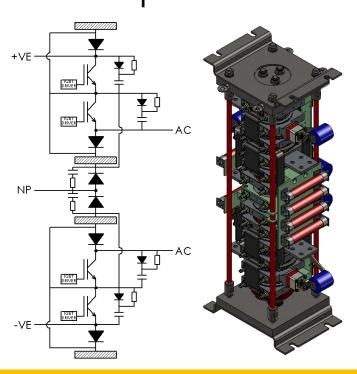
3 separate designs are available, a totally independent 3.3kV system, a 6.6kV system and a 10kV system. The 6.6kV and 10kV systems are based on the combination of 2 IGBT stacks and 1 diode stack. Each system benefits from direct water cooling to provide highly effective heat dissipation away from the devices and pre-loaded disc spring clamping to evenly distribute the applied force across the entire surface area of the device.

Also designed into each system is an integrated snubber circuit design and an isolated clamping rod system to limit the occurrence of eddy currents within the unit.

Features and benefits

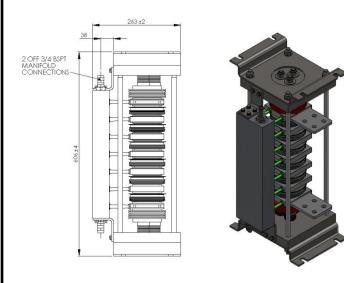
- Direct water cooled for effective heat dissipation
- Pre-loaded clamping to evenly distribute the applied force
- Isolated clamping rod system
- Integrated snubber circuit
- Single unit mechanical configuration: Short inductance paths for relative size of unit to avoid high stray inductance
- Advanced optically fired gate trigger circuits



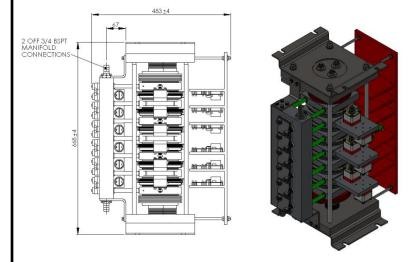


10kV System — Phase leg requirement: 2 x IGBT stack & 1 x Diode stack

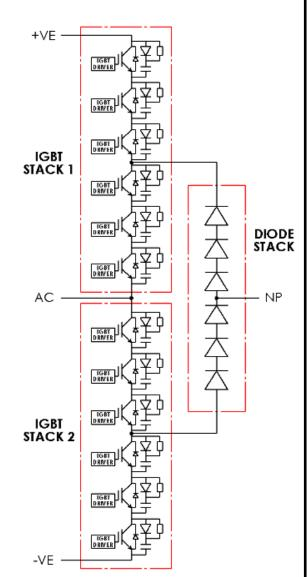
Power Rating (MW)	16
Nominal Line Current (Amps)	1000
No. of IGBT's	6
No. of Diodes	6
No. of Coolers	7
Required IGBT Type	T1600GB45G
Required Diode Type	E2400TC45C



Diode stack: XA1000TV45WE/A



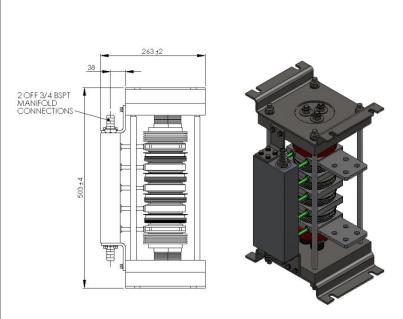
IGBT stack: XA1000GV45WT/A



Phase leg schematic

6.6kV System — Phase leg requirement: 2 x IGBT stack & 1 x Diode stack

Power Rating (MW)	12
Nominal Line Current (Amps)	1000
No. of IGBT's	4
No. of Diodes	4
No. of Coolers	5
Required IGBT Type	T1600GB45G
Required Diode Type	E2400TC45C



IGBT STACK 1

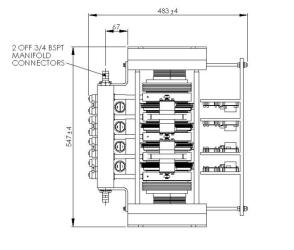
IGST DRIVER

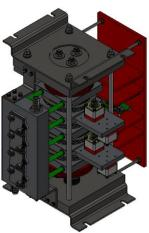
DIODE STACK

IGST DRIVER

Diode stack: XA1000TV45WE/B

Phase leg schematic

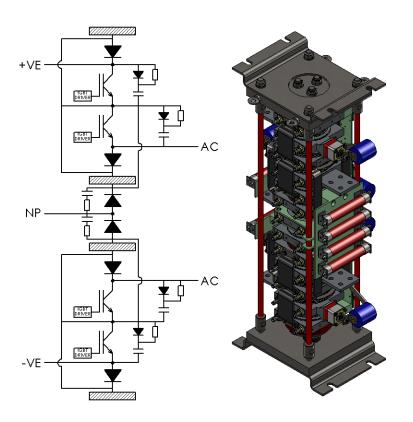


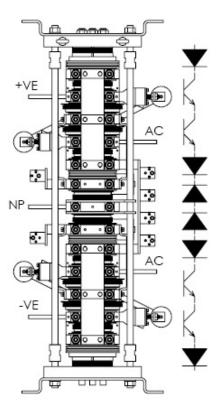


IGBT stack: XA1000GV45WT/B

3.3kV System - Complete phase leg

Power Rating (MW)	8
Nominal Line Current (Amps)	1600
No. of IGBT's	4
No. of Diodes	6
No. of Coolers	13
Required IGBT Type	T2400GB45E
Required Diode Type	E2400TC45C





XA1600GV45WT



IXYS UK Westcode Ltd's BS EN ISO9001 quality system is registered by BSI



Langley Park Way Chippenham, SN15 1GE United Kingdom Tel: +44 (0)1249 444524

Fax: +44 (0)1249 659448 E-mail: sales@ixysuk.net



Edisonstr. 15 D-68623 Lampertheim

Germany

Tel: +49 (0) 6206 503-0 Fax: +44 (0) 6206 503627 E-mail: marcom@ixys.de

We are supported by a global network of local offices, representatives and distributors. Please visit our website for more information